

LOWE



### CONTENTS

New Design4
Lowe Construction6
Stinger10
Legacy14
Skorpion16
Bay
Catfish20
Fishing Machine
Fish & Ski
Roughneck
Jon
Aura
Utility





## WE ARE LOWE

MotorGuide

Over half a century ago, Lowe<sup>®</sup> Boats began with a core mission: make quality fishing boats for adventure-loving families. And we still do, now with a reputation for rugged durability to match. From jon boats to bass tournament contenders, and from utility boats to pontoons that can host over a dozen friends and family, there's a Lowe in the fleet for you and your crew, no matter where you explore. Yesterday, today, and always.









### IT'S THE SAME LOWE YOU KNOW. BUT BETTER.

With the 2022 model year, you'll see a change in the look of Lowe-a bold turn toward the future with striking, angular graphics, and a restyled logoalong with a renewed dedication to the quality that has made us legendary.

Along with our restyled Stinger Series, a trio of all-new Bay Boats lead the charge into this new era with aggressive styling, powerful performance, and predatory fishability in a package that looks as good as it runs. The updated consoles, new graphics, and eye-catching new color options on the Stinger Series help these fast and fishy bass boats look as good as they perform.

Inside the 2022 catalog, you'll also find our perennial favorites-the basshammering Skorpion Mod-Vs, the walleye-dominating Fishing Machine and Fish & Ski Deep-Vs, and those good old jon boats that started everything. With over 100 models to choose from, there's a boat here for you and your family.

**THREE-ACROSS** tournament-style seating with two folding fishing chairs

DWE

**AERODYNAMIC**, modular console with room for flush-mounted fishfinders

MASSIVE BOW DECK with

room to move and cast

**LOCKABLE STORAGE** for rods and tackle under bow deck

LARGE-CAPACITY aerated livewells to protect your catch

**BOLD NEW GRAPHICS** for a headturning presence on the water

FAST, CHOP-CUTTING

Mod-V hull with wide beam for

enhanced stability





#### FIND THE RIGHT BOAT FOR YOU

On the Lowe website, you'll find an easy-to-use boat finder that will help you select the model that's perfect for you and your family. Visit loweboats.com/build-and-price to find your Lowe today.



## QUALITY CONSTRUCTION

#### BOATS YOU CAN TRUST, BUILT TOUGH IN THE HEART OF AMERICA

For over half a century, Lowe has been perfecting the great American fishing boat. From thoughtful design to premium raw materials to the finest aluminum welders, Lowe brings the peace of mind you expect, the value you need, and longevity proven by thousands of Lowe boats passed down to the next generation.



#### **Proven all-welded durability**

- Continuous, all-welded hull seams for extreme durability
- The finest, most experienced aluminum boat welders in the industry
- H34 marine-grade aluminum for a lifetime of rugged performance



#### ProTrac<sup>™</sup> Mod-V hull

- High- and dry-riding variable V hull lifts the boat when underway and reduces spray
- Reverse chines with spray rails reduce splash and increase control when turning
- Pressed-in running strakes to keep your boat running true from trolling to on plane



#### V-Tech<sup>™</sup> Deep-V hull

- Reverse chines provide extreme bite when turning and stability at rest
- Extruded full-length keel keeps the boat tracking true even in windy conditions
- Maximized outboard efficiency for a smooth, quiet ride



#### Premium marine-grade paint

- Hulls are hand-sanded, cleaned, and acid-etched
- Premium marine-grade polyurethane enamel
- Multi-layer baked-on painting process with sealer coat

#### Quality and value that lasts

- Lowe Lifetime Limited Warranty
- Unlimited power choices
- Excellent resale value

### A WARRANTY YOU CAN COUNT ON

#### **BUILT TO LAST AND BACKED IN WRITING**

Lowe<sup>®</sup> Boats takes its warranty obligations very seriously. We are known for highly dependable and trouble-free products. However, should a warranty issue occur, our goal is to make your experience as hassle-free as possible and get you back on the water fast.

Hull Seams Welds Limited Warranty: Lowe will repair or replace any structural defect in material or workmanship in the hull seams reported during original purchaser's ownership.

**Hull Limited Warranty:** Lowe will repair or replace defects in material or workmanship on the factory-installed components if reported within three (3) years of the first retail purchase, if not otherwise referenced or included in exclusions.

**Components Warranty:** Your Lowe dealer can provide complete warranty information for all accessories & components not manufactured by Lowe for (3) years.

**Transferable Warranty:** Lowe boat warranties are transferable through your local Lowe dealer adding to the resale value of your boat.

**Superior Resale Value:** According to leading used boat publications, Lowe ranks as one of the highest in resale value. It's nice to know that when you're ready for your next Lowe, you'll get more from a trade or sale.

*Limitations and restrictions apply. Transferable warranty not applicable to paint warranty. Visit loweboats.com or your local Lowe dealer for details.* 

# MOD-V

Fast hulls, big decks, and massive storage. That's the story of Lowe<sup>®</sup> Mod-V boats. That, and 50-plus years building the respect of anglers and families across the country. Whether you jig docks for bass, hunt brush piles for crappie, or stake out coves for musky, there's a Lowe Mod-V to fill your days with fishing excitement.

STINGER 8-SERIES STINGER 5-SERIES LEGACY SKORPION BAY CATFISH






### STINGER 8-SERIES

You live for fishing, and a pro-grade aluminum boat is the next step on your path. The Lowe<sup>®</sup> Stinger 8-Series Mod-V bass boats bring the rock-solid tenacity, extreme fishability, and premium performance you've always dreamed of, all in a stunning package that will launch you to the top of your capabilities.

FAVC	RITE 198
198	
188	
178	





#### **NOTHING HOLDING YOU BACK**

You coast up to the point and cut the engine, stand up, drop the trolling motor, and reach down to open the rod box. There they areup to ten prepped and rigged combos, laying rank and file in their tubes. Will it be a jig? A square bill? A chatterbait? One thing's for sure: with a Stinger 8-Series, you're set up to put fish in the livewell.



LEARN MORE AT LOWEBOATS.COM

For specifications please see page 22 or loweboats.com





LIVEWELLS UP TO 30 GAL.





HOLDS UP TO 10 RODS



MASSIVE GEAR STORAGE



LIVEWELLS UP TO 23 GAL.



LARGE BOW CASTING DECK

### STINGER 5-SERIES

Quality, style, and value. The Stinger 5-Series has it all. But most importantly, they put fish in the boat and high fives in the air. This extremely popular family of Mod-V boats has been at the core of the Lowe® fishing fleet for decades because it offers an ideal balance of fishability, performance, and reliability. Now available in new colors, including camo.






#### **MAKING FISHING MEMORIES**

In that moment before your first cast, you turn on the big bow deck and survey the water, noting the structure where trophy bass surely lurk. Then it's time. Click. Swing. Release. And when it's time for a quick change, your tackle and combos are at the ready, prepped and organized in the storage right at your feet. Sit back in the chair if the pace slows down, and let the day pass one cast at a time.

For specifications please see page 22 or loweboats.com



## LEGACY

Every Lowe<sup>®</sup> comes with half a century of fishing experience behind it. The Legacy is a snapshot of that history, with classic styling that hearkens back to the good old days-but with modern design features that let it fish and perform on the cutting edge of boating.

For specifications please see page 22 or loweboats.com

#### **50 YEARS OF FINE FISHING**

Some things never change, like the simple fishing traditions you grew up with. The feeling of cruising across the lake and pulling up into a glassy cove early in the morning—and that first cast? There's nothing like it. The Lowe Legacy brings all those memories back, and it's got everything you need—from comfortable fishing seats, a big livewell, and generous storage—to let you live those days over and over.







#### **STRIKE FIRST WITH SKORPION**

You don't need 200 horses and supercomputers for fish finders. You need a boat that fishes well and is easy to own. That's why we built the Skorpion Series. It's got everything you need and nothing more—a big livewell, comfortable seats, reliable power, and durable all-welded construction. Because it's time to fish, not time for showing off.

# BAY

The all-new Bay Series unlocks inshore adventure and releases the fierce angler inside you. These fast, shallowdrafting, bay boats pack fishability, performance, and all-welded aluminum durability into a stylish package that looks as good as it fishes. Backed by 50 years of fishing experience, the new Lowe<sup>®</sup> Bay boats are the inshore machines of the future, right in the here and now.

22 20 18







#### **UNLOCK YOUR INSHORE WARRIOR**

You live to see reds tailing in the grassy flats as the sun rises over the marsh. And you know that everything has to be just right to get you there, so that when you cut the engine and stand to cast, all the puzzle pieces fall into place. The new Lowe Bay Series brings those pieces together–with a commanding T-Top-ready center console, stainless grab rail, fast Mod-V pad hull, 30-gal. livewell, gasketed storage, and customizable leaning post–resulting in a boat designed to let you experience the inshore world like never before.



LEARN MORE AT LOWEBOATS.COM

For specifications please see page 23 or loweboats.com






# CATFISH

Is chasing rod-bending, shoulder-popping whiskered fish your idea of a good time? We've built the Lowe® Catfish to feed that need. This 20-foot cat-catching beast is wide and stable, and up to 150 horses means it has the power and range to get to the deep holes where the leviathans live.

20



#### A BIG BOAT FOR BIG CATS

The tug is the drug, and nothing pulls like a monster blue cat heading back to the bottom. With a cavernous 60-gallon livewell, three bow pedestal seat bases, a textured, easy-to-clean floor, and a standing aft rod-rack option, the 20 Catfish is prepped and ready to put big cats in the boat.

For specifications please see page 23 or loweboats.com

### MOD-V SPECIFICATIONS

	STINGER FAVORITE 198	STINGER 198	STINGER 188	STINGER 178	STINGER 195	STINGER 175	LEGACY
Length	19'8"	19'8"	18'8"	17'8"	18'10"	17'7"	18'0"
Beam	94"	94"	94"	94"	90"	90"	85"
Bottom Width	64"	64"	64"	64"	60"	60"	60"
Weight	1,466 lbs	1,336 lbs	1,296 lbs	1,210 lbs	1,094 lbs	1,055 lbs	1,129 lbs
Max Weight Capacity	1,240 lbs	1,240 lbs	1,202 lbs	1,202 lbs	1,279 lbs	1,178 lbs	1,150 lbs
Max Persons	4	4	4	4	4	4	4
Max HP	150 HP	150 HP	115 HP	90 HP	150 HP	75 HP	90 HP
Fuel Capacity	29 gal	29 gal	29 gal	19 gal	19 gal	19 gal	19 gal



### MOD-V SPECIFICATIONS


	SKORPION 17	SKORPION 16	SKORPION SS	BAY 22	BAY 20	BAY 18	CATFISH 20
Length	17'0"	16'0"	16'0"	21'9"	19'9"	17'9"	20'0"
Beam	75"	75"	78"	95"	95"	96"	95"
Bottom Width	55"	55"	57"	67"	67"	67"	69.5"
Weight	670 lbs	610 lbs	900 lbs	2,075 lbs	1,549 lbs	1,448 lbs	1,390 lbs
Max Weight Capacity	1,101 lbs	936 lbs	1,101 lbs	2,100 lbs	1,950 lbs	1,510 lbs	1,900 lbs
Max Persons	4	3	4	8	8	6	8
Max HP	60 HP	50 HP	50 HP	200 HP	150 HP	115 HP	150 HP
Fuel Capacity	12 gal Portable	Portable	Portable	30 gal	30 gal	18 gal	22 gal



# DEEP-V

Why do boaters want a Deep-V? Because a Deep-V gives you a smoother, drier ride; a deep, secure cockpit; and the versatility to fish big water and make memories on the lake with friends and family. From north to south–and for over half a century–Lowe® Deep-Vs are known for providing those things to anglers and families, with the fishing, cruising, and tow-sport features to make everyone look forward to thrilling weekends on the lake.

FISHING MACHINE WT FISHING MACHINE SC FISH & SKI









## FISHING MACHINE WALK-THRUS

Anglers rejoice—the Lowe® Fishing Machine WT (Walk-Through) Series is back and ready to pursue your favorite species, whether that's walleye, bass, pike, trout, or musky. These fine fishing machines are built for one thing—to put fish in the boat. But we don't have to tell you that. Let fifty years of reliable fishability do the talking.





For specifications please see page 32 or loweboats.com



The downriggers are out, and the walleye are lighting up the dash-mounted graph. It's choppy this afternoon, but the wide beam keeps your footing stable as you monitor your gunnel-mounted rigs. And there it is-click, click, BOOM! You grab the rod, apply pressure, and when the drag screams, it's time to get the livewell ready. There's nothing like it-and nothing you'd trade for it.







### FISHING MACHINE SIDE CONSOLES

There is perhaps no more versatile fishing boat in the Lowe<sup>®</sup> lineup than the Fishing Machine SC (Side Console). A roomy, open cockpit means space to fish however you want, whether you're casting for bass in the expansive reservoirs of the south or trolling for walleye in the big natural lakes of the north. Massive livewells, cavernous storage, and a smooth, dry Deep-V ride means you're set for success.



1675 SC 1625 SC

For specifications please see page 32-33 or loweboats.com

#### ALL WATER. ALL FISH. ALL DAY.

Fishing is life. And making boats that make fishing easy is what we do. Example: the Fishing Machine SC. With storage everywhere you turn for rods, gear, and fish (in the livewell), it's laid out to put 'em in the boat. And with four movable, folding, tournament-style fishing seats and six seat base locations, you can fish where you want in maximum comfort.

LEARN MORE AT LOWEBOATS.COM



# FISH & SKI

This is the Lowe<sup>®</sup> that does it all. Tubing, trolling, casting, skiing–and just about anything else you can imagine. With four models to choose from with loads of seating options and massive storage for the gear the biggest families need, this truly is a boat for everyone.





#### FISH AND FUN IN THE SUN

The Lowe Fish & Ski Series is built for nonstop action, unrivaled comfort, and extreme reliability. The rugged, proven, all-welded aluminum Deep-V hull provides a smooth ride, and reverse chines throw splashing water down instead of over the gunnels. A protective walk-through windshield makes the ride even more comfortable, and plush seating throughout the boat accommodates all your guests.



LEARN MORE AT LOWEBOATS.COM

For specifications please see page 33 or loweboats.com



### **DEEP-V SPECIFICATIONS**

	FM 1800 WT	FM 1775 WT	FM 1675 WT	FM 1625 WT	FM 1800 SC	FM 1775 SC
Length	17'10"	17'9"	16'9"	16'5"	17'10"	17'9"
Beam	95"	86"	86"	82"	95"	86"
Bottom Width	84"	70.5"	70.5"	70.5"	84"	70.5"
Weight	1,718 lbs	1,317 lbs	1,219 lbs	1,250 lbs	1,668 lbs	1,267 lbs
Max Weight Capacity	1,622 lbs	1,477 lbs	1,425 lbs	1,482 lbs	1,622 lbs	1,477 lbs
Max Persons	6	6	6	6	6	6
Max HP	150 HP	115 HP	90 HP	90 HP	150 HP	115 HP
Fuel Capacity	26 gal	20 gal	20 gal	12 gal Portable	26 gal	20 gal













### **DEEP-V SPECIFICATIONS**

	FM 1675 SC	FM 1625 SC	FS 1900	FS 1800	FS 1700	FS 1625
Length	16'9"	16'5"	18'10"	17'10"	16'10"	16'5"
Beam	86"	82"	95"	95"	95"	82"
Bottom Width	70.5"	70.5"	84"	84"	84"	70.5"
Weight	1,232 lbs	1,020 lbs	1,850 lbs	1,789 lbs	1,622 lbs	1,265 lbs
Max Weight Capacity	1,425 lbs	1,482 lbs	1,777 lbs	1,622 lbs	1,497 lbs	1,425 lbs
Max Persons	6	6	7	6	6	6
Мах НР	90 HP	90 HP	150 HP	150 HP	115 HP	90 HP
Fuel Capacity	20 gal	12 gal Portable	32 gal	26 gal	26 gal	12 gal Portable














# ROUGHNECK

Whether you're hunting turkey down the bayou, running trotlines for big blues, or tossing spinnerbaits at the local lake, there's a Lowe<sup>®</sup> Roughneck to get the job done. Task-specific design, rock-solid construction, and plenty of available accessories make these the hardest-working boats on the water.

TILLER CENTER CONSOLE RAMBLER SIDE CONSOLE PATHFINDER TUNNEL JET








# ROUGHNECK TILLER

Easy to use and eager to work, the Lowe<sup>®</sup> Roughneck Tiller makes any on-the-water job a breeze. Whether you're building docks, soaking bait for catfish, throwing decoys, or casting for bass, these no-nonsense boats are primed to fish and built to work.

2070
1860
1760
1660



#### **TOUGH ENOUGH**

The rugged and ready Lowe Roughneck Tiller Series is built on a smooth Mod-V hull that transitions to an almost flat bottom at the stern, providing a smooth ride paired with incredible stability. The big bow deck makes room for fishing, and an accessory channel in the gunnel lets you mount rod and tool holders. Standard in Dead Grass Green, also available in Mossy Oak® Breakup® or Shadow Grass<sup>®</sup>.

For specifications please see page 44 or loweboats.com



# ROUGHNECK CENTER CONSOLE

Center console functionality meets incredible durability in these rugged fishing, hunting, bowfishing, and work boats. Rock-solid stability and all-welded construction anchor the Lowe® Roughneck Center Consoles, with wood-free Mod-V hulls and big raised fore and aft casting platforms—and there's plenty of room for your gear, so you can spend the day hunting, fishing, or working.

2070 CC 1860 CC



LEARN MORE AT LOWEBOATS.COM

For specifications please see page 46 or loweboats.com

#### **COMMAND THE WATER**

The commanding center console layout gives you the option to drive standing or leaning back on the seat, with great perspective on the water around you. So whether you're cruising the canal for carp with your bowhunting crew or running across the lake to that perfect fishing hole, you'll be in control.






## ROUGHNECK SIDE CONSOLE

All-welded. All business. The reliable and versatile Lowe<sup>®</sup> Roughneck SC (Side Console) Series is the boat that can do everything. Deploying decoys? Hauling a tree stand? Probing docks for bass? There's no limit to the capability of these rugged and ready Mod-V Jon boats.

2070 SC 1860 RAMBLER 1860 SC 1760 SC 1660 SC





### ONE BOAT TO DO IT ALL

You want a boat that works. No bells and whistles, just a boat that does the job. Any job. That's why you choose the Lowe Roughneck SC. With a convenient side console, comfortable padded seats for driver and passenger, a big bow deck, and optional fishing seats, it's ready to fish, hunt, or work. Are you?



LEARN MORE AT LOWEBOATS.COM

For specifications please see page 44-45 or loweboats.com



### ROUGHNECK TUNNEL JET & PATHFINDER

Tunnel Jet Jons hold a special place in the hearts of river anglers because they go where other boats can't and catch fish that have never seen a lure. Proven all-aluminum Lowe<sup>®</sup> construction means lasting durability and a smooth ride, while an array of options mean you can tailor your Tunnel Jet to meet your specific needs.

1860 TUNNEL JET 1860 PATHFINDER 1760 PATHFINDER 1660 PATHFINDER

For specifications please see page 46 or loweboats.com

#### **SHALLOW WATER CHAMPION**

A weight-forward center-console design and a raised transom on a tunnel hull means that the Lowe Roughneck 1860 Tunnel Jet can access water that other boats must pass by. The design helps protect your jet outboard from damage even in rocky river shallows.



### ROUGHNECK SPECIFICATIONS











	RX TILLER 2070	RX TILLER 1860	RX TILLER 1760	RX TILLER 1660	RX 1860 RAMBLER
Length	20'0"	18'0"	16'10"	16'0"	18'0"
Beam	96"	85"	85"	85"	85"
Bottom Width	70"	60"	60"	60"	60"
Weight	710 lbs	650 lbs	631 lbs	581 lbs	650 lbs
Max Weight Capacity	1,900 lbs	1,600 lbs	1,151 lbs	1,041 lbs	1,600 lbs
Max Persons	7	6	5	4	6
Max HP	75 HP	60 HP	50 HP	40 HP	60 HP
Fuel Capacity	Portable	Portable	Portable	Portable	12 gal Portable











### ROUGHNECK SPECIFICATIONS









	RX 2070 SC	RX 1860 SC	RX 1760 SC	RX 1660 SC
Length	20'0"	18'0"	16'10"	16'0"
Beam	96"	85"	85"	85"
Bottom Width	70"	60"	60"	60"
Weight	1,125 lbs	970 lbs	890 lbs	827 lbs
Max Weight Capacity	1,862 lbs	1,578 lbs	1,328 lbs	1,001 lbs
Max Persons	7	7	5	4
Мах НР	150 HP	90 HP	75 HP	60 HP
Fuel Capacity	19 gal	19 gal	19 gal Portable	









### ROUGHNECK SPECIFICATIONS

















# UTILITIES & JONS

From car toppers to fish camp haulers, and from bowfishing platforms to crappie finders, the classic riveted Jon boat is the do-it-all standard from north to south. Top quality riveted construction, predictable performance, and spacious interiors mean these boats are ready to do what you need them to-anytime, anywhere.

<b>RIVETED JONS</b>
AURAS
UTILITIES









# **RIVETED JONS**


Tradition. It defines the way we enjoy the outdoors. And nothing is more reliable and traditional than a classic Lowe<sup>®</sup> riveted Jon boat. Fact: there are more Jon boats than any other type in North America, and for good reason. They're functional, inexpensive, highly durable, and, most importantly, they get the job done.

1852 MT	1440 M
1652 MT	1436 L
1648 M	1240
1648	1232
1448 M	1040
1448	1032

For specifications please see page 56-57 or loweboats.com

#### THE BOATING CLASSIC

There's nothing like that feeling when you slide the Jon boat off the bank and you feel the soft cushion of the water as you float into the lake. With rugged riveted design, a stable flat bottom, and bench seating, you're ready. It's just you and the fish now-and your trusty Jon boat, there every time you need it.



# AURA

The open plan of the riveted aluminum Lowe<sup>®</sup> Aura Jon boats feature a level floor, a large bow deck, and a reinforced transom for ease of fishability. The Mod-V bow and flat bottom contribute to great performance and stability, and under-deck storage and an optional bow seat with receiver means they're ready to fish, hunt, or work.

### 1852 MT AURA 1648 M AURA



#### IT'S MORE THAN A JON BOAT

Take your standard riveted Jon. Add a flat floor for sure footing, and a wide, raised bow deck. Now you've got an Aura. This improved Jon boat adds more of what you need to make fishing, hunting, and working even easier.

For specifications please see page 58 or loweboats.com







P

WIVISTU

BENCH SEATS V-HULL



# UTILITY

Reliability and value are standard with Lowe<sup>®</sup> Utility boats, and a smooth-riding Deep-V bow makes rougher water easier to navigate. Perfect for fish camps, ponds, rivers, and small lakes, these indispensable workhorses bring the capability you need where you need it.

WV 1670 WV 1470 V 1460 V 1260

For specifications please see page 58 or loweboats.com

#### A TRUSTED PARTNER ON THE WATER

You see them everywhere because they're built to do anything. Canadian walleye camps. Farm ponds in the Midwest. Riverbanks in the south. These highly-versatile V-bottom riveted utility boats make any on-the-water job easier, and Lowe makes them in every size you might need.

### UTILITIES & JONS SPECIFICATIONS

	1852 MT JON	1652 MT JON	1648 M JON	1648 JON	1448 M JON	1448 JON
Length	17'9"	15'9.5"	15'8.5"	15'8.5"	13'8"	13'8"
Beam	75"	75"	70"	70"	70"	70"
Transom Height	20"	15"	15"	15"	15" / 20"	15" / 20"
Ribs	10	9	9	9	7	7
Weight	475 lbs	450 lbs	275 lbs	275 lbs	260 lbs	260 lbs
Max Weight Capacity	1,443 lbs	1,216 lbs	1,014 lbs	1,014 lbs	825 lbs	825 lbs
Max Persons	6	5	4	4	4	4
Max HP	45 HP (Remote 65 HP)	35 HP (Remote 50 HP)	35 HP	35 HP	25 HP	25 HP
Fuel Capacity	Portable	Portable	Portable	Portable	Portable	Portable













### UTILITIES & JONS SPECIFICATIONS















	1440 M JON	1436 L JON	1240 JON	1232 JON	1040 JON	1032 JON
Length	14'0"	13'8"	11'9"	11'8"	10'0"	10'0"
Beam	59"	57"	56"	48"	56"	48"
Transom Height	15"	15"	15"	15"	15"	15"
Ribs	8	8	3	3	2	2
Weight	205 lbs	145 lbs	107 lbs	90 lbs	87 lbs	80 lbs
Max Weight Capacity	780 lbs	552 lbs	535 lbs	389 lbs	419 lbs	275 lbs
Max Persons	3	3	3	2	3	2
Мах НР	20 HP	15 HP	10 HP	3.5 HP	5 HP	3.5 HP
Fuel Capacity	Portable	Portable	Portable	Portable	Portable	Portable













### UTILITIES & JONS SPECIFICATIONS

	1852 MT AURA	1648 M AURA	WV 1670	WV 1470	V 1460	V 1260
Length	17'9"	15'8"	16'2"	14'6"	14'1"	12'1"
Beam	75"	70"	72"	69"	61"	60"
Transom Height	20"	15"	15" / 20"	15" / 20"	15"	15"
Ribs	10	9	9	6	0	0
Weight	416 lbs	275 lbs	325 / 335 lbs	285 / 295 lbs	194 lbs	164 lbs
Max Weight Capacity	1,443 lbs	1,014 lbs	1,150 lbs	1,000 lbs	785 lbs	645 lbs
Max Persons	6	4	5	4	3	3
Max HP	45 HP (Remote 65 HP)	35 HP	25 HP	25 HP	15 HP	10 HP
Fuel Capacity	Portable	Portable	6.6 gal portable	6.6 gal portable	6.6 gal portable	6.6 gal portable













# LOWE COLOR OPTIONS

#### **STANDARD HULL COLORS**



### **TWO-TONE ACCENT & OPTIONAL COLORS**"




### **UTILITY BOAT COLORS**



Mossy Oak®

Break-up

all s



Dead Grass Green



Black



Unpainted

Mossy Oak<sup>®</sup> Shadow Grass<sup>®</sup>

\* Color availabilty varies per boat. Please see full, detailed color options on loweboats.com. Actual colors may vary. \*\* Camo color not applicable to Fishing Machine or Fish & Ski models



© 2022 Lowe Boats. All rights reserved. Not all processes, features and statements apply to every Lowe boat model. All prices and specifications subject to change. Lowe reserves the right to discontinue models or change prices, specifications, materials, equipment, color or design at any time without notice and without incurring obligations. Some models are shown with optional features and equipment. Outboard model weights shown in this catalog reflect the approximate weight of the boat only, and do not include weights of the outboard motor or accessories installed. Many boats featured in this catalog are shown with available options. Confirm availability of all accessories and equipment with an authorized Lowe dealer prior to purchase. The information in this catalog is believed to be correct and current at the time of printing. Lowe assumes no responsibility for errors in type, in print or in photos. **REV. 01/2022**